


ACT

	INTERNAL BLOWER STANDARD
Min Max. CFM	200 - 600
Min Max. Sones	1.4 - 6

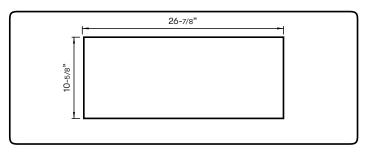
INTERNAL BLOWER with ACT™
AIRFLOW CONTROL TECHNOLOGY™*
200 - 390 200 - 290

*AIRFLOW CONTROL TECHNOLOGYTM (ACTTM) is an exclusive feature built into specific Zephyr hoods which can limit the maximum blower CFM to meet local code requirements.

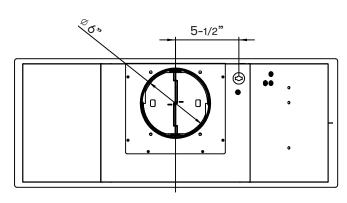




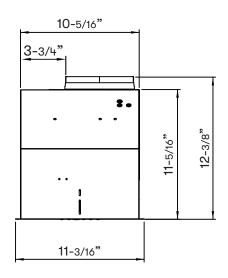
Shown with 30" adjustable depth liner, AK0800AS



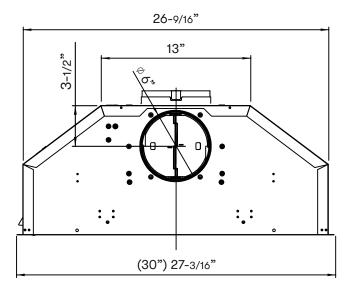
Cabinet Bottom Cut-Out Size (W x D): 26-7/8" x 10-5/8"



TOP



SIDE



TORNADO GLO

INSERT



MODEL

 Stainless Steel
 AK8500AS

 Size
 28" (27-3/16")

BLOWER PERFORMANCE

Blower CFM (Min. - Max.) 200 - 600 Sones (Min. - Max.) 1.4 - 6 ACT 390 CFM (Min. - Max.) 200 - 390 ACT 290 CFM (Min. - Max.) 200 - 290

FEATURES

ACT™ Technology 390, 290
Controls Electronic Touch

Speed Levels 6*
Auto Delay-Off Yes
CleanAir Function Yes

Lighting Glo LED PAS Panel

Dual-Level Lighting Yes

Filters Aluminum Mesh x1

Perimeter Aspiration System Yes Recirculating Option Yes

ADA Compliant Yes, with remote option

DUCT SPECIFICATIONS

Vertical Internal Blower 6" Round Horizontal Internal Blower 6" Round

AC POWER 120V, 60Hz at Max. 3A

OPTIONAL ACCESSORIES

 30" Liner (17-1/2" - 20-1/2" Depth)
 AK0800AS

 36" Liner (17-1/2" - 20-1/2" Depth)
 AK0836AS

 Recirculating Kit
 ZRC-0085

 Remote Control
 14000005

 Make-Up Air Kit
 MUA006A

MOUNTING HEIGHT RANGE**

Electric Cooking Surface 20" - 36" Gas Cooking Surface 24" - 36"

WARRANTY 3 years parts, 1 year labor

DID YOU KNOW?

The Perimeter Aspiration System moves airflow away from the central area of the hood and evenly distributes it through narrow openings around the perimeter of the hood. This ventilation method increases air velocity and improves the capture of cooking contaminants.



Airflow Control Technology™ (ACT™)

is an exclusive feature built into specific Zephyr hoods which can limit the maximum blower CFM to meet local code requirements.



^{*}When ACT™ is enabled the maximum speed levels will change. ACT 390 = 3 speeds and ACT 290 = 2 speeds.

^{**}Mounting height refers to distance between top of a 36" tall cooking surface and bottom of hood.