PRO BEVERAGE COOLER


SINGLE ZONE



We know you take entertaining seriously, and this pro model boasts updated features like the quietest inverter compressor on the market, convenient drink caddy, stylish door design, locking pro-style handle, improved kickplate, PreciseTemp™ temperature control, Active Cooling

Technology, plus lots of professional-kitchen style. And its good looks fit right in with your other pro-style appliances.





Drink Caddy & Retractable Quarter-Shelf



Wide Frame Door with Beveled Edges



Door Lock in Pro-Style Handle

How Presrv™ Stands Out:



$Precise Temp^{\mathsf{TM}}$

Multiple internal sensors help maintain accurate temperatures and increase overall performance



Active Cooling Technology

An on-board computer controls an active cooling fan to provide temperature stability and even cooling



Inverter Compressor

Uses a BLDC motor to achieve lower temperatures while using less energy and performing more quietly than a fixed speed compressor



Drink Caddy

Includes an adjustable 3-row spring-loaded drink caddy which pushes drinks forward for quick and easy access

PRO BEVERAGE Cooler

SINGLE ZONE



MODEL

Pro Beverage Cooler PRPB24C01CG

Size 24"

Dimensions 23-7/8"W x 33-7/8"H x 23-5/8"D

Weight 110lbs.

Installation Type Compact / Built-in / Freestanding

Refrigerant Type R600a

FEATURES

Capacity 7 bottles (750 ml), 83 12oz cans

 Volume
 5.6 cu/ft

 Temperature Range
 34° - 50° F

 Sound Level
 36 dBA

Door Finish 304-grade Stainless + Glass

Cabinet FinishBlackInterior FinishBlackField-Reversible DoorYes

Zero-Clearance Door Hinges Yes, concealed

Door Glass Dual-pane, Low-E Argon-filled

Shelving - Wood 1 soft-close, full-extension, black wood rack

w/ stainless trim

Shelving - Beverage 1 adjustable, transparent-gray glass

retractable quarter-shelf

1 soft-close, full-extension, transparent-gray

glass shelf w/ airflow openings

Adjustable Drink Caddy Yes

Controls

3-Color Electronic Touch

3-Color LED Light Strips

Cloud White, Deep Blue, Amber

Four Light Levels Yes

Door Open Alarm Yes, after 3 minutes

Door LockYesInverter Compressor*YesSabbath ModeYes

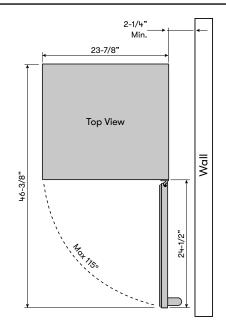
Air Filtration Yes, w/ carbon filter

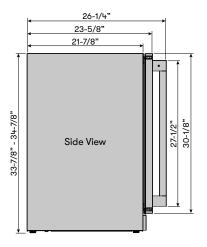
PreciseTemp™ Yes Active Cooling Technology Yes Vibration Dampening System Yes

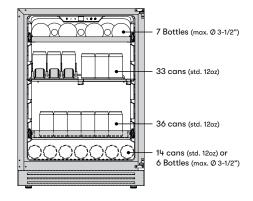
AC POWER 115V, 60Hz at Max. 1.0A

WARRANTY 2 years parts, 2 years labor

5 years compressor













^{*}An inverter compressor uses a BLDC motor to achieve lower temperatures while using less energy and performing more quietly than a fixed speed compressor