



THIS IS ZEPHYR

A company driven by the idea that everything in the home is an opportunity for personal expression. That's why we've raised the kitchen hood to its rightful place as a distinctive design element that also delivers powerful performance.

BOLD SOLUTIONS

Partnering with some of the most renowned designers we've crafted collections that are not only design driven but also contain the very latest in innovative & efficient technology.





MEET OUR DESIGNERS

FU TUNG CHENG

Individual. Elegant. Inspired. Fu-Tung
Cheng's work is internationally known for
its sophisticated, understated design,
understanding of craft, and artful use of
simple yet refined materials. Fu-Tung
Cheng is one of the most influential kitchen
and bath designers working today, and
Cheng Design, located in Berkeley,
California, offers custom home design and
commercial products. Along with his work
for Zephyr, Fu-Tung also offers a boutique
line of sculptural countertops using a
proprietary concrete formula.

ROBERT BRUNNER

Transformative. Revolutionary. Game Changing. Statements like these have followed Robert Brunner throughout his career—initially as founder of Apple's first industrial design group and today as cofounder of Ammunition Design Group, offering product, identity and interaction design to many U.S. and international clients. His work is included in the permanent collections of The Museum of Modern Art in both New York and San Francisco.



Craftsmanship and Artistry

At Zephyr, great design is never an afterthought or a luxury - it's a way of life. That's why we partnered with internationally known design pioneer Fu-Tung Cheng to create a visionary collection that fuses contemporary lines and an expression of artistry with powerful performance.

- 3-Speed Electronic Touch Controls
- Bloom™ HD LED Light Bulbs or Dual-Level Halogen Lighting
- Professional Baffle Filters
- Optional Wireless Remote Control (ADA Compliant)
- Multiple Blower Options*

*sold separately





CACHE UNDER-CABINET (CCA)

This Pro-style hood's sweeping front and signature utensil rail renounces clutter and infuses your kitchen with ordered elegance. A spacious storage compartment is perfect for housing culinary necessities. Size: 30", 36", 48" CFM: 1,000, 600, 290



TRAPEZE ISLAND (CTP)

With it's directional Bloom $^{\text{\tiny TM}}$ HD LED lighting and a graceful, slow-curve canopy, the Trapeze is more than a focal point - it's a bold statement.

Size: 48", 54", 60" CFM: 1,000, 600, 290



OKEANITO WALL (COK)

A sleek combination of whimsy and discipline, the Okeanito boasts perforated side panels that radiate gentle ambient light, infusing it's surroundings with a sense of grace and calm.

Size: 36", 42", 48' CFM: 1,000, 600, 290



PADOVA WALL (CPA)

The world's first customizable range hood ready for the materials of your choice. Whether you prefer mosaic tile, ribbed glass, copper, zinc, stainless steel or infinite possibilities, you'll have a hand in making this a signature addition to your home.

Size: 42", 48", 54" CFM: 1,000, 600



Timeless Design Ten Years in the Making

In 2004, Zephyr staged a minor revolution with design visionary Fu-Tung Cheng to create the Cheng Collection—the industry's first signature line of ventilation hoods to fuse elegant contours and exceptional craftsmanship with powerful performance.

In celebration of our 10-year anniversary, we're making history once again with the introduction of the Limited Edition Okeanito models.

Please contact our Showroom to request color samples, showroom@zephyronline.com



LIMITED EDITION OKEANITO WALL BLACK MIRROR (COK)

The new Okeanito models are a testament to Cheng's creative rethink of industrial materials and Zephyr's commitment to delivering the unexpected — in this case mixed metal ventilation hoods which embrace an eclectic, industrial chic aesthetic.

Size: 36", 42", 48" CFM: 1,000, 600, 290



BLACK MIRROR (COKBM)
Polished Stainless Steel




LIMITED EDITION OKEANITO WALL ROSE GOLD (COK)

The perfect marriage of vision, whimsy and discipline, the Okeanito never goes unnoticed. This graceful, sweeping hood balances softness and fluidity with cool linear elements to create a timeless design. SIZE: 36", 42", 48" CFM: 1,000, 600, 290



ROSE GOLD (COKRG) Brushed Stainless Steel



Pure Geometry

We get it. You don't compromise on anything in your home. Working together with industrial designer Robert Brunner, we offer elegantly minimalist range hoods paired with groundbreaking engineering to write a new chapter in range hood design—one that's as much about clean air as it is about clean lines.

- Industry-First Tri-Level LED Light Strip or Tri-Level Halogen Lighting
- 3-Speed Memory Capacitive Touch Controls
- CleanAir Feature, turns hood on once every 4 hours for 10 minutes
- Wireless Remote Control
- Multiple Blower Options*






DUO WALL (ADU)

An ideal duo of materials, Duo can be paired with a wood overlay using our template as the guide. Or, if you prefer the simplicity of a slim profile stainless steel canopy, keep the Duo Wall as-is; for the stylish, and contemporary kitchen. Now available with a tri-level LED light strip.

Size: 36" CFM: 1,000, 600, 290



PLANE WALL (APN)

A steep incline of intersecting planes make a powerfully simple geometric statement that's subtle, but never hidden. Available in Red glass paired with Stainless Steel.

Size: 36" CFM: 1,000, 600, 290



LAYERS WALL (ALA)

A streamlined fusion of black or white glass and stainless steel with a light, floating effect are sandwiched together in a reimagining of the classic range hood. Now available with a tri-level LED light strip.

Size: 36", 42" CFM: 1,000, 600, 290



INCLINE WALL (AIN)

Vertical style ventilation at it's finest, this hood brings clean lines and a touch of chic to any kitchen. Enjoy the tri-level LED light strip and dual filtration. Available in White or Stainless Steel. Optional duct

cover available. Size: 31 1/2" CFM: 1,000, 600, 290

^{*}sold separately



WAVE WALL (AWA)

Ingenious dual capture zones ensures a smoke and debris-free kitchen. Offering a glowing tri-level LED light strip and a choice of Black or White Glass. Optional duct cover available.

Size: 90cm CFM: 1,000, 600, 290



HORIZON WALL (AHZ)

A sweeping yet low-profile panel rests just inches from the kitchen wall—and this stunning hood is customizable with several unique options including sleek colors and beautiful etched glass designs.

Size: 36" CFM: 1,000, 600, 290




SURFACE WALL (ASU)
Dramatic yet with minimal flair, smoke-gray glass adds just enough detail to this designer hood.

Size: 36" CFM: 1,000, 600, 290



LAYERS ISLAND (ALL)

This bold take on the classic island range hood is a streamlined fusion of glass and stainless steel that lends new meaning to "leading edge". Choose from white or black glass. Now with LED light strips. Size: 36", 42" CFM: 1,000, 600, 290



LUX ISLAND (ALU)

Enjoy unobstructed views of your kitchen with the modern, minimalist lines of the Lux. This sleek hood includes a wireless remote control and discreetly mounts into the ceiling above your cooktop. Equipped with three tri-level LED strips and Perimeter Aspiration.

Size: 43" CFM: 1,100, 1,000, 600, 290



SURFACE ISLAND (ASL)

Smoke-gray glass lends dramatic yet minimalist flair to the contemporary stainless steel kitchen.

No curves here—just clean, straight lines.

Size: 42" 48" (SEM.) 200, 600, 200

Size: 42", 48" CFM: 1,000, 600, 290



DUO ISLAND (ADL)

An ideal duo of materials, Duo can be paired with a wood overlay using our template as the guide. Or, if you prefer the simplicity of a slim profile stainless steel canopy, keep the Duo Island as-is; for the stylish, and contemporary kitchen. Now available with trilevel LED light strips.

Size: 36", 42" CFM: 1,000, 600, 290

ARC CUSTOM DESIGN OPTIONS

Glass, Steel and Air. Minimalism is more than a box, it's elemental.







GLASS SURFACE OPTIONS

Black, white or striking red glass available on select models.

COLOR CODE REFERENCE

RAL 3000 - Red Horizon, Red Plane RAL 9011 - Black Horizon, Layers Island, Layers Wall and Wave

RAL 9010 - White Horizon, Layers Island, Layers Wall and Wave





ETCHED PATTERN OPTIONS

Select a leaf motif on white glass or flower pattern on black glass applied to the removable front panel. Available for Horizon Wall.

ZEPHR

ZEPHYR VENTILATION 2277 Harbor Bay Parkway Alameda, CA 94502

CONTACT US 1.888.880.VENT (8368) zephyronline.com

SHOWROOM 2277 Alameda Street San Francisco, CA 94103 415.552.8033

JAN16.0201